Agriculture











Maintain your biosecurity through securely destroying a complete range of Agricultural and Farm waste.

Designed and built along the latest advances in animal incineration. Achieving a 40% reduction in fuel consumption compared to alternative solutions, through having a multi layered brick based refractory.

Biosecurity is a growing concern across the globe, the implementation of an Addfield A200 can improve your ability to safely destroy animal waste. Compliant with EU Animal By Products Regulations.

Machine Specification		
External L x W x H (mm)	3750 x 4955 x 3790/5590	
Internal L x W x H (mm)	3035 x 1340 Ø	
Chamber Volume (m³)	4.2	
Weight (approx tonnes)	21	
Nominal Burn Rate (kg/hr)	<200	
Thermal Capacity (kW)	770	
Door Aperture	1340 Ø	
Fuel Types	Diesel, LPG, N-Gas	
Control Panel	Al or PLC	
Insulation Fire Brick	Grade E23	
Fire Brick (Alumina)	42.5%	

^{*}We reserve the right to change the specification, dimensions and quality of materials from time to time, so long as the alteration is minor or an improvement to the said product.

Primary Chamber

- Fully insulated internal refractory lining, constructed from high grade refractory brick ensuring a selfsupporting, interlocking arrangement.
- Fully interlocked, manually operated, access door.
- Waste ignition burner, temperature controlled on-off, complete with internal air fans.
- Combustion burner, temperature controlled on-off, complete with internal air fans.
- Primary combustion burner air fans with automatically controlled distribution to their designated area.
- Two temperature sensor mounting points.

Secondary Chamber

- Fully insulated internal refractory lining, constructed from high grade refractory brick and low thermal mass insulation.
- Secondary chamber burnout burner, temperature controlled on-off, complete with internal air fans.
- Integrated combustion burner air fans with automatically controlled distribution to their designated
- All combustion fuel pipework.
- All electrical components.
- One temperature sensor mounting point at the base of the exit flue ensuring the chamber reaches the necessary 850°C minimum, with a 2 second residence

Recommended Waste Types			
¥	Poultry & Chickens	✓	
F	Sheep & Lambs	✓	
(Fred	Pigs & Sows	✓	
	Goats	✓	
	Cows & Cattle	✓	





Agriculture



A200 The most robust reliable and efficient incinerators available anywhere.

Waste Loading and De-Ashing

The A200 incinerator is designed for front loading only through the main access door. Due to the type of waste they incinerate, bio-security measures should be in place on the site of the incinerator due to the possibility of spillage and spread of disease. At the end of every incineration process ash should be discharged through the loading door into the supplied catcher tray prior to being loaded for the next burn.

The Valmena Difference

- Pre-fabricated 8mm & 10mm robust mild steel casing, seam welded and suitably stiffened/ braced where necessary.
- Lightweight resilient refractory fibre insulation lid, providing a tight seal, giving excellent thermal
- Primary and secondary chamber lining thickness 180mm, rated up-to 1450°C.
- · Low thermal mass door lining, with removable roof and back plate for ease of maintenance.
- Paint finishing The steel structures are painted using a two-pack high grade paint system.
- With a choice of an AI or PLC Controller, customisable programs can cut your operations times.
- A 180mm thick refractory lining, using fire bricks and insulation bricks, improving thermal efficiency.









Additional Operation Equipment



Bin Tipper

An Automatically bin tipper system provides hands free loading of hazardous waste.



Chute Loader

A top loading chute system aids the continuous loading of waste during operation. Ideal for use with a bucket loading tipper system.



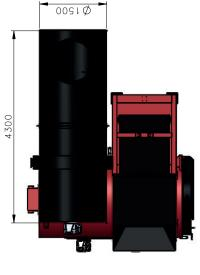
Venturi System

An advanced flue gas treatment system designed to further reduce dust, acid gasses, dioxins and furans. Highly effective the venturi is widely regarded as the leading treatment system in its field.



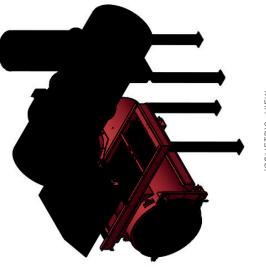






PLAN VIEW

006 Ø



ISOMETRIC VIEW

1 DECIMAL PLACE ±0.10 2 DECIMAL PLACE ±0.05 ANGLES ±0.50°

WEIGHT:

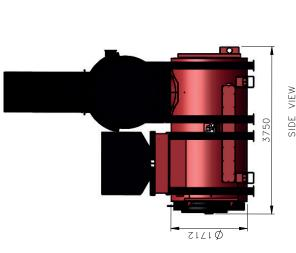
TOLERANCES (UNLESS STATED OTHERWISE) WHOLE NUMBERS ±1.00

A/A MATERIAL:

FINISH:

THIRD ANGLE PROJECTION (UNLESS STATED OTHERWISE)

ф •



0699

1800

VIEW	
SIDE	

DATE CREATED: 21/05/2019

DRAWN BY: AS

PROJECT:

AP200 WITH TOP LOADER

	RE<	A3
AP200 WITH TOP LOADER GA	_	SCALE: 1:60
AP20 LO	DRAWING No. 43-001-	SHEET No. 1 OF 1

DATE DRAWN CHECKED APPROVED

COMMENTS

⋖

DATE DRAWN CHECKED APPROVED

COMMENTS

m

D DATE DRAWN CHECKED APPROVED

DATE DRAWN CHECKED APPROVED COMMENTS

COMMENTS

FRONT VIEW 4955